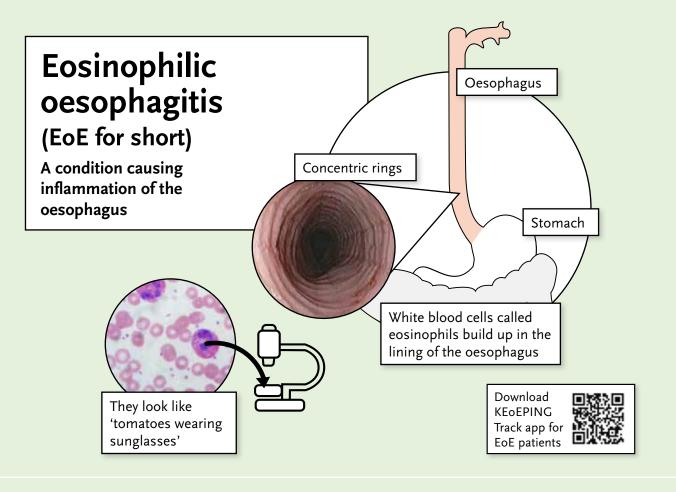
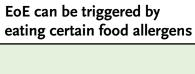
## Eosinophilic oesophagitis

# explained

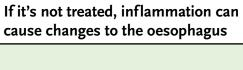
(EoE for short)









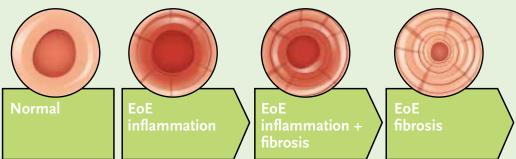


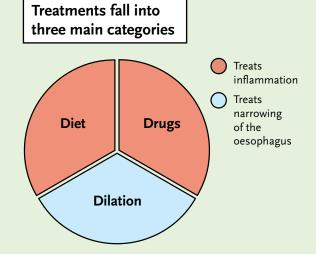


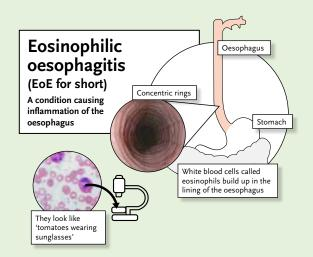
Scan here for more information about EoE



Patient leaflet







- Oesophagitis is inflammation of the lining of the oesophagus, the muscular tube that carries food from your mouth to your stomach1
- Eosinophils are a type of white blood cell that helps defend your body from infection<sup>2,3</sup>
- Normally eosinophils are present in very low levels in the oesophagus, but in EoE, they build up in the lining of the oesophagus and produce proteins that cause inflammation<sup>4,5</sup>

### EoE can be triggered by eating certain food allergens

- EoE is sometimes called 'asthma of the oesophagus'5
- We don't know exactly what causes EoE, but it seems like in some people it's triggered by eating certain foods or breathing in certain allergens in the air7
- EoE has been linked to other allergic conditions such as asthma, eczema, and food allergies, but the connection isn't fully understood3,5









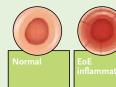
Fish



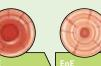


Nuts

If it's not treated, inflammation can cause changes to the oesophagus











- Inflammation leads to scarring, narrowing and the formation of fibrous tissue in the lining of the oesophagus, making it harder for it to stretch6
- This can cause difficulty swallowing, known as 'dysphagia' in medical terms, the most common symptom of EoE7
- FoF isn't considered to be life threatening, but it can impact on your eating habits, social plans and overall quality of life<sup>3,6</sup>
- Some people find that spending more time chewing and drinking lots of water helps stop food getting stuck<sup>8</sup>

Treatments fall into three main categories



- Treats inflammation Treats narrowing of

the oesophagus

- Treatment has three main parts: diet, drugs and dilation7
- One way to reduce inflammation is to avoid trigger foods. To find out which foods are the problem, suspicious foods can be removed and slowly reintroduced<sup>6,7</sup>
- Drugs can also help ease inflammation - there is a steroid for EoE that slowly dissolves in your mouth to evenly coat your oesophagus9
- Some people experience narrowing of the oesophagus that can be treated with dilation to make swallowing easier7

### References

### Eosinophic oesophagitis (EoE)

- 1. Kuo B, Urma D. Esophagus anatomy and development. Available at: www.nature.com/gimo/contents/pt1/full/gimo6.html
- 2. Straumann A, Katzka DA. Gastroenterology 2018; 154(2): 346-59.
- 3. Peiris CD, Tarbox JA. JAMA 2019; 321(14): 1418.
- 4. Collins MH. Gastroenterol Clin North Am 2014; 43(2): 257-68.
- 5. Ahmed M. World J Gastrointest Pharmacol Ther 2016; 7(2): 207-13.
- 6. Lucendo AJ et al. United Eur Gastroenterol J 2017; 5(3): 335-58.
- 7. Dellon ES, Liacouras CA. Gastroenterology 2014; 147(6): 1238-54.
- 8. Nguyen N et al. Gastroenterol Hepatol 2015; 11(10): 670-4.
- 9. Dellon ES et al. Gastroenterology 2012; 143(2): 321-4.

## **Abbreviations**

EoE: eosinophilic oesophagitis

## **Useful links:**

www.drfalk.co.uk www.eosnetwork.org

Adverse events should be reported. Reporting forms and information in Ireland can be found at <a href="https://www.hpra.ie">www.hpra.ie</a> and in the UK at <a href="https://www.mhra.gov.uk/yellowcard">www.hpra.ie</a> and in the UK at <a href="https://www.mhra.gov.uk/yellowcard">www.mhra.gov.uk/yellowcard</a> or search for MHRA Yellow Card in the Google Play or Apple App Store. Adverse events should also be reported to Dr Falk Pharma UK Ltd. at PV@drfalkpharma.co.uk

Provided as a service to medicine by Dr Falk Pharma UK Ltd, Unit K, Bourne End Business Park, Cores End Rd, Bourne End, SL8 5AS Registered in England No: 2307698

Date of preparation: April 2024

UK--2400033

