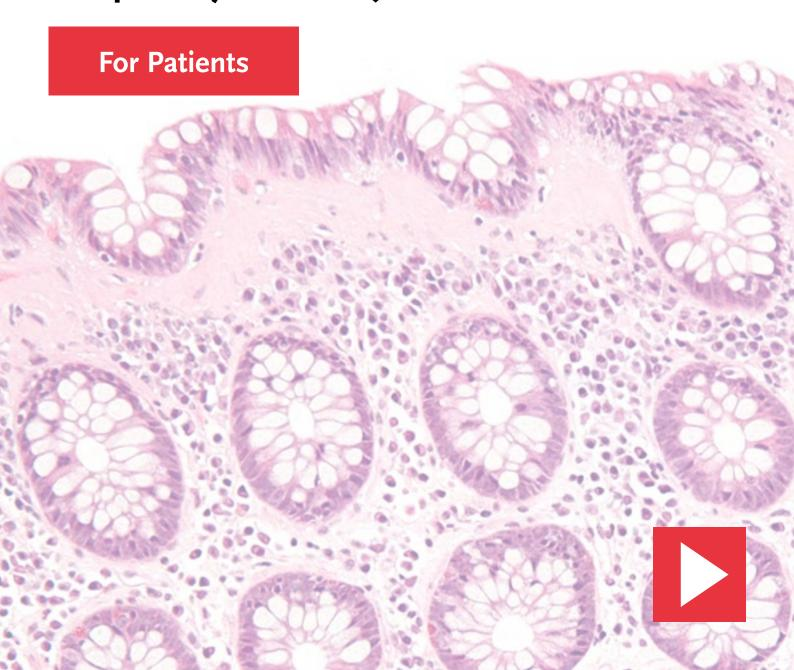
MICROSCOPIC COLITIS

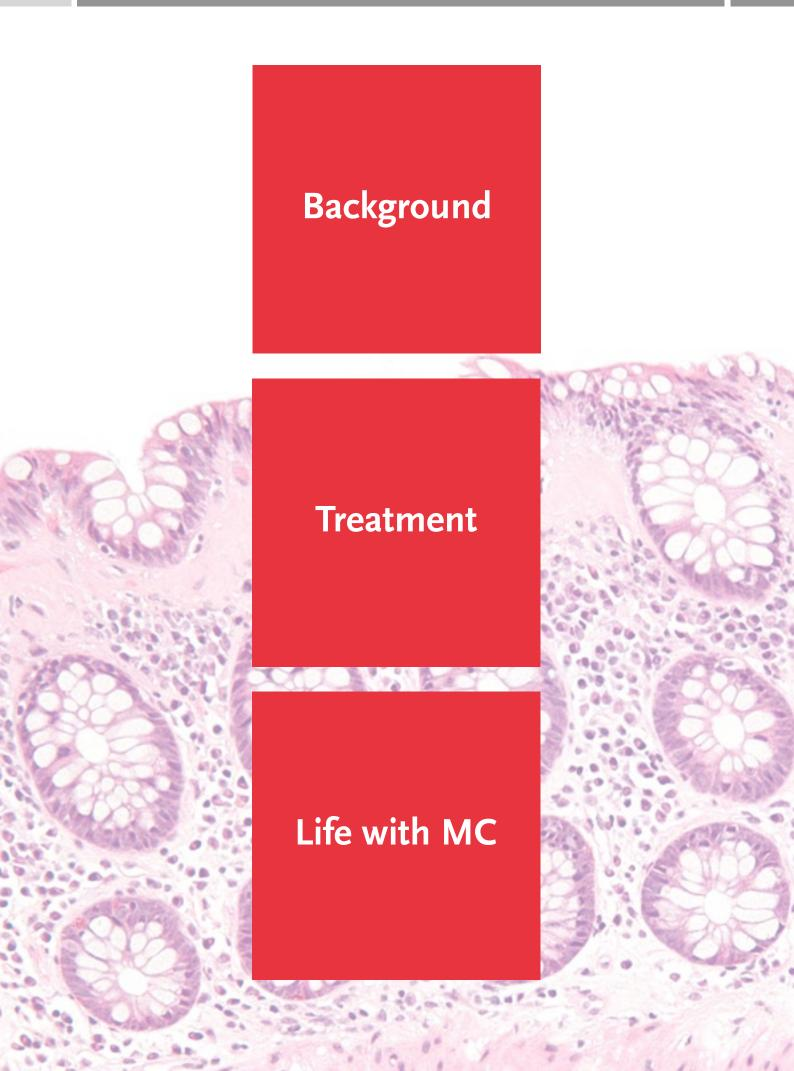


LIFE WITH MC

Frequently Asked Questions







- What is MC?
- What causes MC?
- Who is affected by MC?
- How is MC diagnosed?
- Are there different types of MC?
- 6 How is MC different to IBS and IBD?

- The Halle House to be a

and the same of

of the state of th

4 5 000



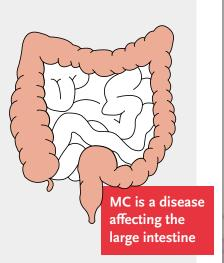
What is MC?



Microscopic colitis (or MC for short) is an ongoing disease where inflammation in your bowel causes watery diarrhoea. It gets its name because of the part of the large intestine affected (the colon), and because it can only be seen under a microscope.

Following digestion and absorption in the small intestine, the undigested waste moves through your colon. The colon absorbs around 1.4 litres or two and a half pints of fluid from your waste daily, so that when you go to the toilet, your poo is nearly solid.³

If you've got MC, the cells lining your colon can't absorb fluid very well.¹ Because this water has nowhere to go, it passes out as watery diarrhoea.² Because this can happen as many as or even over 9 times a day, it can really impact everyday life.⁴⁵



- How is MC diagnosed?
- Are there different types of MC?
- 6 How is MC different to IBS and IBD?



What causes MC?



It's not exactly clear what causes MC but there are some things which can make it more likely to occur.

One thing that can increase the risk of MC is having another disease, such as rheumatoid arthritis, type 1 diabetes and coeliac disease.⁶ Normally your gut contains good bacteria for healthy digestion. If you've had an infection in your gut before, you could develop MC because of changes in your gut bacteria.⁷

Some medicines for stomach ulcers and inflammation have been linked to MC.⁷ Although these drugs may not cause MC directly, they can worsen diarrhoea which may lead to a diagnosis.⁸

If you smoke, you are twice as likely to develop the disease compared to someone who doesn't. Smoking may also make you have watery stools more often, and for a longer time. There is advice and support available if you would like to quit smoking. If you're wondering whether stopping the use of other drugs or vaping will help your MC, there is not yet evidence for this like there is for tobacco, however it may be helpful to your health.



Are there different types of MC?

How is MC different to IBS and IBD?



Who is affected by MC?



MC affects around 1 in every 1,000 people. While anyone can get MC, even children, it mainly affects women over 40.

People over 65 are 5 times more likely to have MC than someone who's younger. 10 And around 7 out of every 10 sufferers are women. 7



- What causes MC?
- Who is affected by MC?
- How is MC diagnosed?
- Are there different types of MC?
- How is MC different to IBS and IBD?



How is MC diagnosed?



To diagnose MC, a doctor needs to look at your colon and take a sample of the tissue of the colon. This is done using a procedure called a colonoscopy. In a colonoscopy, you will be given laxative, so your bowels are empty for the test. Though you will usually be awake for the procedure, you will be offered medicine to make you more comfortable. During the procedure the doctor will pass a long, thin, flexible tube with a camera at the end into your bottom.

If your colon looks normal, that doesn't rule out MC. Your doctor will still need to take a sample of tissue (biopsy) to check the cells under a microscope. Changes to the appearance of tissue under the microscope will confirm whether you have the disease.

Checking these cells can take up to 2 weeks so don't be alarmed if you haven't had anything back from the hospital before this. If you do have MC you will be contacted by your healthcare professional.



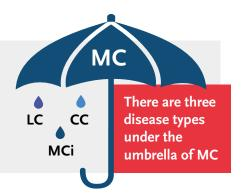
- How is MC diagnosed?
- Are there different types of MC?
- 6 How is MC different to IBS and IBD?



Are there different types of MC?



There are three different types of MC — collagenous colitis, lymphocytic colitis and incomplete microscopic colitis. The only difference between them is the way the tissues look under the microscope. All three types cause similar symptoms and are treated the same way.



- What causes MC?
- Who is affected by MC?
- How is MC diagnosed?
- Are there different types of MC?
- 6 How is MC different to IBS and IBD?



How is MC different to IBS and IBD?



MC is a type of inflammatory bowel disease (IBD). It is the name given to the group of diseases where the large intestine becomes inflamed.¹² You may have heard the terms ulcerative colitis and Crohn's disease which are other types of IBD.

Unlike MC, irritable bowel syndrome (IBS) is not related to inflammation of the large intestine. MC can at first sight be mistaken for IBS.² But in IBS stool consistency varies between diarrhoea and constipation.¹¹ Diarrhoea in IBS does not often happen at night like it does with MC. MC is recognised because the diarrhoea is watery with no blood.¹³ IBS patients often feel bloated and will have experienced stomach pain, all of which are not the most common symptoms of MC.¹¹

The Application of the Same

For more information on the difference between IBS and MC, visit the MC Explained Atlas below:



J

How is MC diagnosed?

Are there different types of MC?

6

How is MC different to IBS and IBD?

- Can MC symptoms be improved through diet?
- What medical treatment is available for MC?
- How long is the course of treatment?
- How can you tell if the treatment is working?
- What happens when you stop taking treatment after 8 weeks?
- What happens if the symptoms reappear after stopping treatment?

Park Day

- Are there any safety concerns with MC treatment?
- Does MC ever require surgery?



Can MC symptoms be improved through diet?



You can make some diet changes to reduce your discomfort. First of all, MC patients are 50 times more likely to have coeliac disease (an allergy to gluten which is found in wheat, barley and rye).⁶ This can easily be ruled out with a simple blood test.

You may find your symptoms improve when you have less caffeine, dairy and alcohol because these items can worsen inflammation in some people. ¹⁵ Spicy foods and high-fat, deep-fried foods may also worsen your diarrhoea. Everyone is different. So it may be useful to record a food diary for at least a month as this will help pinpoint specific foods which make your diarrhoea worse.



- How long is the course of treatment?
- How can you tell if the treatment is working?
- What happens when you stop taking treatment after 8 weeks?
- What happens if the symptoms reappear after stopping treatment?
- Are there any safety concerns with MC treatment?
- Does MC ever require surgery?

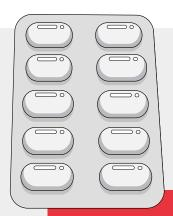


What medical treatment is available for MC?



Budesonide is a steroid medication used to treat MC. You may hear this and think of the "steroids" used by bodybuilders, but this steroid is different — it treats inflammation.

Budesonide fights inflammation locally, right where it's needed in your gut. ¹⁵ When you take budesonide, and it has worked on the inflammation, it's absorbed from your digestive system. Then it's transported to the liver where it's mostly broken down. ¹⁵ Only a small amount travels around your bloodstream, so there's a low risk of side effects. ¹⁵



Steroids are used to treat MC

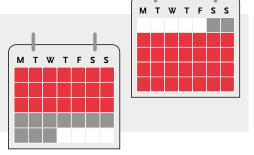
- How long is the course of treatment?
- How can you tell if the treatment is working?
- What happens when you stop taking treatment after 8 weeks?
- What happens if the symptoms reappear after stopping treatment?
- Are there any safety concerns with MC treatment?
- Does MC ever require surgery?



How long is the course of treatment?



To start with, a daily dose of 9 mg budesonide (orally in the form of tablets or capsules) is prescribed for 6 to 8 weeks.⁷ You may also be given a lower dose to take over the long term and keep the disease at bay.



- What medical treatment is available for MC?
- How long is the course of treatment?
- How can you tell if the treatment is working?
- What happens when you stop taking treatment after 8 weeks?
- What happens if the symptoms reappear after stopping treatment?
- Are there any safety concerns with MC treatment?
- Does MC ever require surgery?

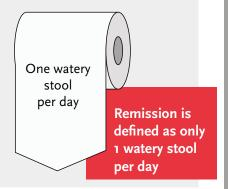


How can you tell if the treatment is working?



You should know quite quickly if the treatment is working as you will need to go to the toilet less frequently and you may find fewer poos will be watery. After 8 weeks on budesonide the symptoms may be completely resolved.¹⁶

If you have 3 or fewer stools a day and only 1 of these is watery, healthcare professionals consider your MC to be in remission. It may be helpful to keep a record of your toilet visits to monitor these signs.



- How long is the course of treatment?
- How can you tell if the treatment is working?
- What happens when you stop taking treatment after 8 weeks?
- What happens if the symptoms reappear after stopping treatment?
- Are there any safety concerns with MC treatment?
- Does MC ever require surgery?



What happens when you stop taking treatment after 8 weeks?



Sometimes your diarrhoea can reoccur once you finish your course of budesonide. This happens in 60-90% of patients and can be as soon as 2 weeks after you stop taking budesonide. 17,18

To help stop this happening, you may be given a lower dose of budesonide to take over the long-term and keep the disease at bay.⁷ This is called maintenance therapy.¹⁷

After finishing a course of budesonide symptoms reappear in 60-90% of people

60%-90%

WHAT HICUICAL LICALIHETT IS AVAILABLE TO IVIC:

3 How long is the course of treatment?

How can you tell if the treatment is working?

What happens when you stop taking treatment after 8 weeks?

What happens if the symptoms reappear after stopping treatment?

Are there any safety concerns with MC treatment?

Does MC ever require surgery?



What happens if the symptoms reappear after stopping treatment?



Unfortunately MC isn't something that's curable so if you experience a relapse of symptoms after stopping treatment you will be prescribed 8 weeks of budesonide at 9 mg daily again.⁷

Importantly, the symptoms may return for a reason other than the medication, such as diet changes. As always, discuss any concerns with your healthcare professional.



What inedical treatment is available for ivic:

- How long is the course of treatment?
- How can you tell if the treatment is working?
- What happens when you stop taking treatment after 8 weeks?
- What happens if the symptoms reappear after stopping treatment?
- Are there any safety concerns with MC treatment?
- Does MC ever require surgery?



Are there any safety concerns with MC treatment?



Budesonide is tolerated well by the body.⁷ We know this from multiple studies which compared a group of patients given budesonide long-term and a group that were given a placebo.¹⁹ This is like a fake pill which has no active medicine in it. The same amount of people had side effects on budesonide as those taking the placebo, meaning it's tolerated well.¹⁹



- What medical treatment is available for MC?
- How long is the course of treatment?
- How can you tell if the treatment is working?
- What happens when you stop taking treatment after 8 weeks?
- What happens if the symptoms reappear after stopping treatment?
- Are there any safety concerns with MC treatment?
- Does MC ever require surgery?



Does MC ever require surgery?



Surgery is rarely needed to treat MC. It's only considered as a very last resort when medicine and all other forms of therapy haven't worked.²⁰ Your IBD team will be looking after you and will keep you informed during your care so you will be involved in any decisions regarding your care. The objective of any treatment is to help you maintain your quality of life which will inform any discussion.

Surgery is rarely needed to treat MC and is only a last resort

- What medical treatment is available for MC?
- How long is the course of treatment?
- How can you tell if the treatment is working?
- What happens when you stop taking treatment after 8 weeks?
- What happens if the symptoms reappear after stopping treatment?
- Are there any safety concerns with MC treatment?
- Does MC ever require surgery?



- Does MC affect fertility?
- Does MC eventually go by itself?
- Is MC linked to cancer?
- Can MC lead to death?
- Is MC passed on in families?
- Where can I go for further information?

The Hard to the State of the Party

4 5 000



Does MC affect fertility?



Although the large majority of people are affected after their reproductive years, MC can affect women who are still fertile. However, it is possible to become pregnant following an MC diagnosis.^{7,21}

Other inflammatory bowel diseases have been linked with problems in pregnancy, but MC has not.²² More research on MC and fertility/pregnancy is required.

It's unlikely you would be prescribed budesonide during pregnancy unless essential.



- Is MC linked to cancer?
- Can MC lead to death?
- Is MC passed on in families?
- Where can I go for further information?



Does MC eventually go by itself?



MC is typically an ongoing (chronic) condition. So you need to keep taking treatment to keep the disease symptoms manageable. It's important to take the correct dose of medication on time, as well as follow diet advice.

Some people find disease symptoms stop and start over a long period of time.²³ But only 1 in 10 people with this condition will have the disease go away without any treatment.²³



symptoms

- Is MC linked to cancer?
- Can MC lead to death?
- Is MC passed on in families?
- Where can I go for further information?



Is MC linked to cancer?



Unlike other types of IBD, having MC does not increase your risk of developing colon cancer.^{5,24} In fact, some research suggests the opposite! MC tissues may produce some molecules which work against colon cancer.²⁵

If you do see blood in the stool then it's important to mention this change of symptoms to your healthcare professional.



Does wie eventually go by itself

Is MC linked to cancer?

Can MC lead to death?

Is MC passed on in families?

Where can I go for further information?



Can MC lead to death?



There is no difference in mortality between people with MC and the general population.⁴ Whilst MC isn't fatal itself, it is important to make sure you drink enough water to avoid becoming dehydrated as this can lead to kidney damage.⁶



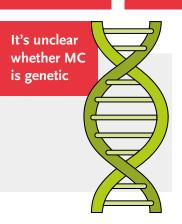
- Does MC eventually go by itself?
- Is MC linked to cancer?
- Can MC lead to death?
- Is MC passed on in families?
- Where can I go for further information?



Is MC passed on in families?



MC cases are sometimes seen within the same family.²³ Some MC sufferers may have a family history of IBD, but we don't know whether the cause is genetic and can be passed on.²³ The risk of developing MC does, however, increase with other inherited conditions such as coeliac disease.⁶



- Does MC eventually go by itself?
- Is MC linked to cancer?
- Can MC lead to death?
- Is MC passed on in families?
- Where can I go for further information?



Where can I go for further information?



For more information click below to see the MC patient leaflet by Dr Falk Pharma or visit the charity website Guts UK.

MC Patient Leaflet

Guts UK Website

- Does MC eventually go by itself?
- Is MC linked to cancer?
- Can MC lead to death?
- Is MC passed on in families?
- Where can I go for further information?





Abbreviations

CC: collagenous colitis

HCP: healthcare professional

HRQoL: health-related quality of life IBD: inflammatory bowel disease IBS: irritable bowel syndrome

LC: lymphocytic colitis MC: microscopic colitis

MCi: incomplete microscopic colitis

NSAID: non-steroidal anti-inflammatory drug

PPI: proton pump inhibitor

SSRI: selective serotonin re-uptake inhibitor

UC: ulcerative colitis

References

- 1. Miehlke S et al. Lancet Gastroenterol Hepatol 2019; 4(4): 305-14.
- 2. Münch A et al. Frontline Gastroenterol 2020; 11(3): 228-34.
- 3. Nigam Y et al. Nursing Times 2019; 115(10): 50-3.
- 4. Townsend T et al. Frontline Gastroenterol 2019; 10(4): 388-93.
- 5. Münch A. UEG Education 2021; 21: 10-3.
- 6. Tome J et al. Mayo Clin Proc 2021; 96(5): 1302-8.
- 7. Miehlke S et al. United Eur Gastroenterol J 2021; 9(1): 13-37.
- 8. Khalili H et al. Gastroenterology 2021; 160(5): 1599-1607.e5.
- 9. Burke KE et al. J Crohns Colitis 2018; 12(5): 559-67.
- 10. Fernández-Bañares F et al. J Crohns Colitis 2016; 10(7): 805-11.
- 11. Fedor I et al. Ther Adv Chronic Dis 2022; 13: 20406223221102821.
- 12. Walsh C. Gastro Nurs 2021; 19(9): 20-6.
- 13. Output of a round table discussion of UK physicians expert in the treatment of MC, supported by an educational grant from Dr Falk Pharma.
- 14. Campmans-Kuijpers MJE, Dijkstra G. Nutrients 2021; 13(4): 1067.
- 15. Miehlke S et al. J Gastroenterol Hepatol 2018; 33(9): 1574-81.
- 16. Dietrich CF. UpToDate 2022. Available at: uptodate.com/contents/microscopic-lymphocyticand-collagenous-colitis-clinical-manifestations-diagnosis-and-management Accessed 27.03.2023.
- 17. Münch A et al. Gut 2016; 65(1): 47-56.
- 18. Boland K, Nguyen GC. Gastroenterol Hepatol (NY) 2017; 13(11): 671-7.
- 19. Stewart MJ et al. Clin Gastroenterol Hepatol 2011; 9(10): 881-90.
- 20. Datta I et al. Can J Surg 2009; 52(5): E167-72.
- 21. Storr M. IRSN Gastroenterol 2013: 352718.
- 22. Mårild K et al. EClinicalMedicine 2022; 53: 101722.
- 23. Ohlsson B. Therap Adv Gastroenterol 2015; 8(1): 37-47.
- 24. Levy A et al. BMC Gastroenterol 2019; 19(1): 1.
- 25. Lushnikova A et al. Front Med (Lausanne) 2021; 8: 727412.



